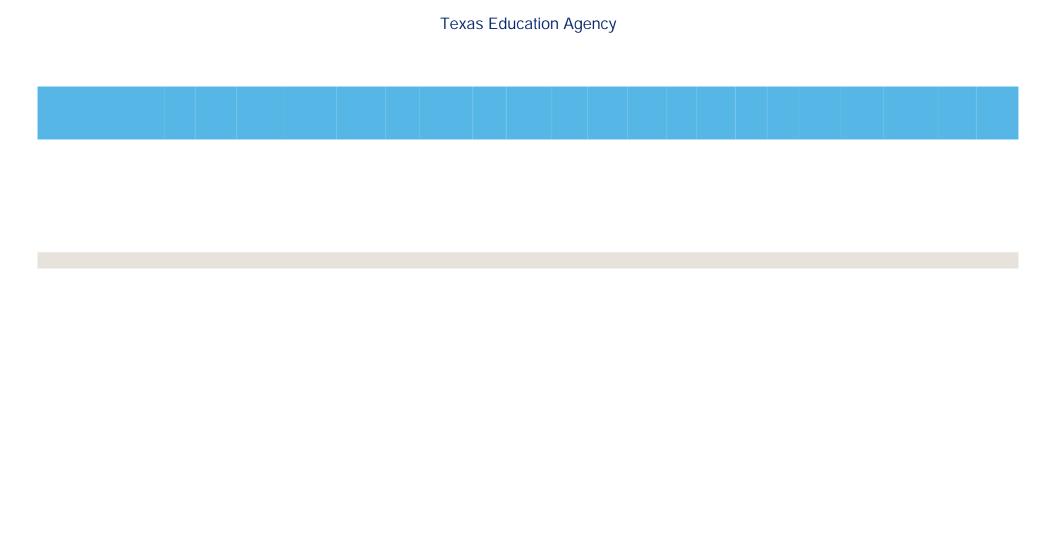
Part (i): Description of State Accountability System


Part (i)(I) the minimum number of students that the State determines are necessary to be included in each of the subgroups of students for use in the accountability system. The Texas accountability minimum size criteria are 25 tests for assessment related indicators or 25 students for non-assessment related indicators, such as graduation, for any student group, and 10 tests or students for the all student group.

Part (i)(II) the long-term goals and measurements of interim progress for all students and for each of the subgroups of students.

			5	State ESS/	A Goals	6						
		All Students	African American	Hispanic	White	American Indian		Pacific Islander	Two or More Races		Special Educ	EL (Current & Former)
Academic Pe	erformance (At Meets Gra	ide Level (or Above)									
Reading/ELA	Baseline 2016-17 Rates	44%	32%	37%	60%	43%	74%	45%	56%	33%	19%	29%
	2017-18 through 2021-22	44%	32%	37%	60%	43%	74%	45%	56%	33%	19%	29%
	2022-23 through 2026-27	52%	42%	46%	66%	51%	78%	53%	62%	43%	31%	39%
	2027-28 through 2031-32	62%	54%	58%	73%	62%	82%	63%	70%	55%	45%	52%
	2032-33	72%	66%	69%	80%	72%	87%	73%	78%	67%	60%	65%
Mathematics	Baseline 2016-17 Rates	46%	31%	40%	59%	45%	82%	50%	54%	36%	23%	40%
	2017-18 through 2021-22	46%	31%	40%	59%	45%	82%	50%	54%	36%	23%	40%
	2022-23 through 2026-27	54%	41%	49%	65%	53%	85%	57%	61%	45%	34%	49%
	2027-28 through 2031-32	63%	54%	59%	73%	63%	88%	66%	69%			

(bb)





								Two				
	All Students	African American	Hispanic	White	American Indian		Pacific Islander	or More	Econ Disadv	CWD	EL	
Academic G	Frowth Sco	ore										
Reading												
All Students 91 - 92 - * 90 79												
CWD	79	-	79	-	-	-	-	-	73	79	63	
CWOD	93	-	93	-	*	-	-	-	92	-	90	
EL •	86	-	86	-	-	-	-	-	87	63	86	
Male	86	-	87	-	*	-	-	-	85	73	77	
Female	98	-	98	-	-	-	-	-	98	*	96	
Mathematic	S											
All Students	87	-	87	-	*	-	-	-	87	79	84	
CWD	79	-	79	-	-	-	-	-	73	79	63	
CWOD	88	-	88	-	*	-	-	-	89	-	87	
EL •	84	-	84	-	-	-	-	-	83	63	84	
Male	82	-	82	-	*	-	-	-	82			

Texas Education Agency

All Students	African American	Hispanic	White	American Indian		Pacific Islander			
otadents	American	riispariic	Willie	maari	/ ISIGIT	Isianaci	Nuccs	Disuav	

ımpus	African American	Hispanic	White	American Indian		Pacific Islander			Non Econ Disadv	CWD	CWOD	EL	Male	Female	Migrant
-	-	-	-		-	-	-	-	-	-	-	-			-
-	-	-	-	-	-	-	-	-	-	-	-	-	-	-	
-	_	_	_	T .	-	-	_								

		Total students	African American	Hispanic		Indian or Alaska Native		Pacific Islander	Two or More Races	EL	Students with Disabilities	Students with Disabilities (Section 504)
	Male	0	0	0	0	0	0	0	0	0		0
	Female	0	0	0	0	0	0	0	0	0		0
	Total	0	0	0	0	0	0	0	0	0		0
Referrals to Law Enforcemen	nt											
	Male	0	0	0	0	0	0	0	0	0		0
	Female	0	0	0	0	0	0	0	0	0		0
	Total	0	0	0	0	0	0	0	0	0		0
All Students												
Chronic Absenteeism												
	Male	29	-8	29	-8	-8	-8	-8	-8	17	3	-8
	Female	16	-8	16	-8	-8	-8	-8	-8	8	2	-8
	Total	45	-8	45	-8	-8	-8	-8	-8	25	5	-8

	Total
Incidents of Violence	
Incidents of rape or attempted rape	0
Incidents of sexual assault (other than rape)	0
Incidents of robbery with a weapon	0
Incidents of robbery with a firearm or explosive device	0
Incidents of robbery without a weapon	0
Incidents of physical attack or fight with a weapon	0
Incidents of physical attack or fight with a firearm or explosive device	0
Incidents of physical attack or fight without a weapon	0
Incidents of threats of physical attack with a weapon	0
Incidents of threats of physical attack with a firearm or explosive device	0
Incidents of threats of physical attack without a weapon	0
Incidents of possession of a firearm or explosive device	0
Allegations of Harassment or bullying	
On the basis of sex	0
On the basis of race	0
On the basis of disability	0
On the basis of sexual orientation	0
On the basis of religion	0

Part (viii)(II) This section provides information from the 2017-18 CRDC surveys, submitted by school districts to the Office for Civil Rights, on the number of students enrolled in preschool programs and accelerated coursework to earn postsecondary credit while still in high school.

- Indicates there are no students in the group.
- * Indicates results are masked due to small numbers to protect student confidentiality.

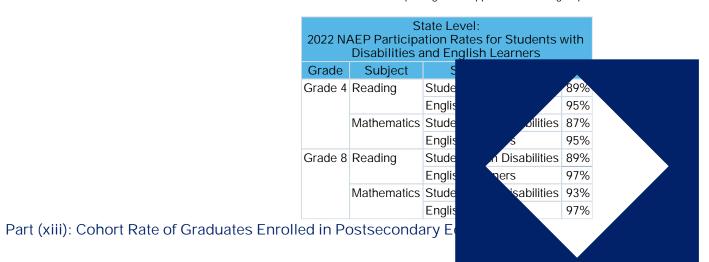
Part (xii): Statewide National Assessment of Educational Progress (NAEP)

This section provides results on the state academic assessments in reading and mathematics in grades 4 and 8 of the 2022 National Assessment of Educational Progress, compared to the national average of such results.



State Level: 2022 Percentages at NAEP Achievement Levels											
		% Below Basic		elow Above				% At Advanced			
Grade	Subject	Student Group	TX	US	TX	US	TX	US	TX	TX US	
Grade 8	Reading	English Language Learners	53	68	47	32	10	5	n/a	n/a	
	Mathematics	Overall	39	38	61	62	24	26	5	7	
		Black	54	62	46	38	11	9	2	1	
	Hispanic	46	51	54	49	16	14	2	2		
		White	28	26	72	74	36	35	8	9	
		American Indian	*	55	*	45	*	13	*	2	
		Asian	10	14	90	86	57	58	27	27	
		Pacific Islander	*	50	*	50	*	17	*	5	
	Two or More Races	26	37	74	63	30	28	3	7		
	EcoDis	49	54	51	46	15	13	2	2		
		Students with Disabilities	81	77	19	23	4	5	n/a	1	
		English Language Learners	60	76	40	24	8	4	1	n/a	

* Indicates reporting standards not met.n/a Indicates data reporting is not applicable for this group.



There is no data for this campus.

Part (xiv): Additional Information - Chronic Absenteeism

This section provides information on the Chronic Absenteeism per EDFacts definition: percent of unduplicated number of K - 12 students enrolled in a school for at least 10 days and absent for 10% or more days during the 2020-21 school year. (CWD: children with disability; EL: English learner)

								Two			
								or			
	All	African			American		Pacific	More	Econ		
	Students	American	Hispanic	White	Indian	Asian	Islander	Races	Disadv	CWD	EL
Chronic Absenteeism Rate	12%	-	12%	*	-	-	-	-	12%	14%	14%

⁻ Indicates there are no students in the group.

^{*} Indicates results are masked due to small numbers to protect student confidentiality.